SAACS Advisory Board Monthly Statistical Update

- FY 2022 YTD THROUGH JULY 2022 -

STRATEGIC PRIORITY #1: Enhanced Enforcement SERVICE REQUESTS RECEIVED

Includes requests from residents through 3-1-1.

Priority Level	1	2	3	4	5	6	7	8	9	TOTAL
Historic Average*	0	9,318	2,649	80	15,747	8,708	12,838	10,756	14,591	74,687
Actuals	0	9,263	2,508	173	12,417	9,433	13,722	9,888	14,199	71,603
Variance	0	(55)	(141)	93	(3,330)	725	884	(868)	(392)	(3,084)

COMPLIANCE (SLA) RATE

Percent of initial requests from residents that are responded to within established SLA.

Priority Level	1	2	3	4	5	6	7	8	9	TOTAL
Historic Average*	99.1%	96.0%	81.6%	40.6%	65.0%	70.5%	80.3%	77.1%	99.4%	77.8%
Actuals	0.0%	92.4%	79.5%	70.8%	52.6%	67.6%	59.1%	91.7%	99.8%	77.8%
Variance	(99.1%)	(3.6%)	(2.1%)	30.2%	(12.4%)	(2.9%)	(21.2%)	14.6%	0.4%	0.0%

PRIORITY 1: Calls by default are assigned priority level 1.

PRIORITY 2: Sick/ Injured, SAPD Officer Standby

PRIORITY 3: Bites (Critical), Cruelty

PRIORITY 4: Illegal Sales

PRIORITY 5: Aggressive (Critical), Bites (Non-Critical)

PRIORITY 6: Neglect, Trapped/Confined

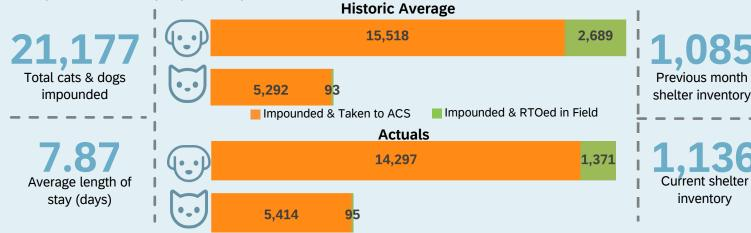
PRIORITY 7: Aggressive (Non-Critical)

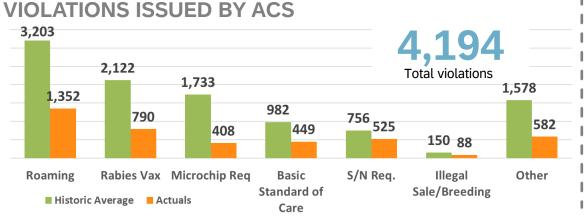
PRIORITY 8: Public Nuisance, Permits

PRIORITY 9: Stray/ Roaming, Customer Service Compliments / Complaints

SHELTER INTAKE

"Impounded & RTOed in Field" are pets that were impounded and immediately returned to their owner by the impounding Officer. These pets did not take up any kennel space at ACS.



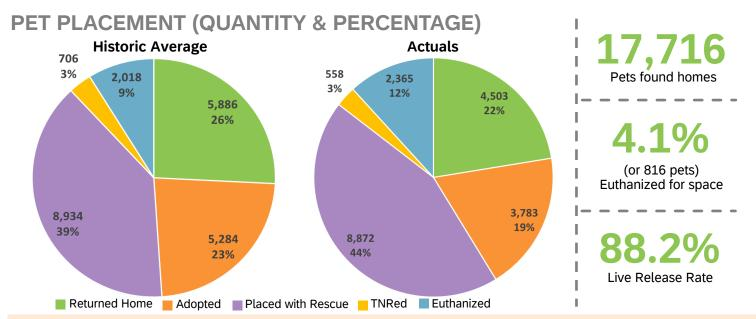


"OTHER" can include animal abandonment/ neglect, illegal tethering, aggressive/dangerous dog violation, permit violations, illegal animals, nuisance, inhumane trapping, cruelty, animal fighting, notice of violations, and more.

^{*} As of July 2022, ACS has revised it's priority level system. Historical averages have been updated to fit new definitions

^{*} Historic Average = Prior 3 Year Rolling Average

STRATEGIC PRIORITY #2: Increase Live Release Rate





Historical Average

10,859

7,993

9,597

28,449

ACS 151 Facility

Brackenridge & Brooks*

Partner Funding**

*Brackenridge & Brooks numbers are reported every three months. **Partner Funding is pending some actuals.

DEATH BY VEHICLES MICROCHIPS IMPLANTED 11,587 **Historic** 9,305 Actuals Variance Average Dogs 7,234 6,504 (730)Cats 8,060 7,882 (178)792 590 388 408 22 At ACS **TOTAL** 15.294 14.386 (908)Partnered Events By Field Officers **ACS Events** ■ Historic Average Actuals

STRATEGIC PRIORITY #4: Engage & Educate

	Historic	Actuals	Variance
Volunteer Hours	10,044	6,334	(3,710)
Media Interactions	931	1,050	119

12,501,081
Digital Outreach
747,421
Digital Engagement

3,016

Total RTOs

■ Exempt or Sterilized ■ In Compliance ■ Pending Compliance

64.2%